

Our flagship, the 530 LXF, is a landmark model for the marine industry. All major components utilize Epoxy-Infusion using Carbon Fiber / E-Glass providing improved superior structural stability, strength and a Class-A finish creating unsurpassed performance. Packed with unique features like the dual port and starboard hydraulic beach platforms


creating an extended cockpit entertainment area, and a cabin down below with a master stateroom, convertible sofa-to-berth entertainment/sleeping area, aft berth, galley, separate head and separate shower... all with the most luxurious appointments ever found in a model this size.



Epoxy-Infused Hull


The Epoxy-Infused hull using
Carbon Fiber / E-Glass provides
improved superior structural stability,
strength and a Class-A finish, creating
unsurpassed performance.





Digital Helm

Control on-board systems with the touch of a screen. Garmin screens encased in glass bezels provide the technological touch you've come to expect, as well as the seamless, modern styling they represent. The Garmin GRID (Garmin Remote Interface Device) is a control pad with mouse that allows you to access and control all Garmin screens aboard the 530.





Scout's Patent Pending Articulating Rocket Launchers w/ SureShade

With the touch of a button, you can electronically raise or lower the hardtop mounted rocket launchers. When the SureShade retractable awning is deployed, the rocket launchers will also lower electronically. Having the rocket launchers articulate not only provides an added unique feature to the boat, but also helps with ease of loading/unloading rods. (optional equipment)




Seakeeper Gyro Stabilizer System

Fully integrated into the 530 LXF, your standard Seakeeper 6 Gyro Stabilizer will provide you incredible comfort out on the water. Spin it up, and enjoy stability in the open seas as if you were on solid ground.

Dual Hydraulic Beach Platform

Dual electronically-actuated hydraulic beach platforms on the port/starboard sides provide safe and easy access while boarding, de-boarding, and the ideal launch pad for water sports activities. When deployed, they create 17' of beam deck, ideal for entertaining with 150 sq. ft. of cockpit space, or when raised, 105 sq. ft. of fishing space. In addition to that, we have dual aft cockpit transom doors that fold out of the way making navigating the stern a breeze.



Luxurious Interior

The appointments down below are unmatched in a model this size. You'll feel like you're stepping into a private jet, or a luxury home. Private master stateroom, convertible sofato-berth, private aft berth, enclosed separate shower, enclosed separate head, galley and hanging closet...and plenty of other hidden storage.





Pick Your Performance

Choose from four or five engine configurations to meet your needs.

With incredible performance achieved with each outboard setup, you can choose the perfect option for you based on your appetite.



LXF Concierge

Your 530 LXF will be personally delivered by our product specialist and certified USCG 100T Master Captain, Josh Slayton. Mr. Slayton will not only deliver the boat to you, but he will also fully explain every innovative feature on the model as well as ensure you are completely comfortable with your 530 experience. It's a personal, professional touch like no other.





























530 LXF SPECIFICATIONS

Length:
Dry Weight w/o Engines (aprx) (Epoxy-Infused Hull w/ Carbon/E-Glass):
Dry Weight w/ Quad Yamaha 425's (aprx): 30,500 lbs / 13,835 kg
Dry Weight w/ Quint Yamaha 425's (aprx): 31,500 lbs / 14,288 kg
Dry Weight w/ Quad Mercury 400's (aprx): 29,248 lbs / 13,267 kg
Dry Weight w/ Quint Mercury 400's (aprx): 29,935 lbs / 13,578 kg
Fuel Capacity: 875 gal / 3,312 l
Fresh Water Capacity: 100 gal / 379 l
Holding Tank Capacity (Black Water): 40 gal / 151 l
Holding Tank Capacity (Gray Water): 40 gal / 151 l
Deadrise: 18 degrees
Minimum HP:1,700 HP / 1,268 kV
Max HP:2,250 HP / 1,679 kV
Draft (aprx): 31" / 0.78 n
Cockpit Baitwells (x2): 30 gal (each) / 114 L (each
Cabin Headroom: 6' 9.25" / 2.06 n
Bridge Clearance (to top of hardtop; no tower): 9' 8" / 2.95 n



STANDARD EQUIPMENT

- Upholstery Your Selection of Color Package
- Full 360 Degree Bolster Cushions
- Adjustable Captain's Helm Chair
- Helm Area Seating for 7
- LED Lighted Storage Boxes
- LED Lighted Service Areas
- (8) Pull Up Flush Mount Cleats
- S.S. Flush Mount Gunnel Rod Holders Phender Pro Sets: (6) Receivers & (6) Pins
- Forward Sun Lounge and Dry Box
- Forward Port & Stbd Glove Boxes Lockable In-Deck Rod Storage Glass Helm Enclosure
- Port & Stbd Aft Beach Platforms Creating 17'6" Beam Deck
- Aft Under Deck Systems Room Port & Stbd Aft Fish Boxes
- Split Aft Transom Baitwells w/ Aerators
- Transom Access Door on Both Sides
- Full Beam-to-Beam Transom
- Walk Thru Platform Herculan Synthetic Teak Helm Bow Tables, Bow Area, Beach & Transom Platforms, Cockpit Area

- Cockpit Island w/ Forward Facing Bench Seating
- Bar Stools
- Cutting Board

- Dive Tanks, Gear and/or Survival Raft
- Under Seat Dedicated Area for
- Along Transom
- Patented Anchor Camera in Bow
- Shrink Wrap
- Fischer Panda 15kW Generator
- Lewmar Windlass w/ Bow &

- Cockpit Island w/ Aft Facing
- Cockpit Island w/ Cooler, Sink.
- Cockpit Island w/ Electric Grill
- Aft Facing Stadium Seating for 3 People
- Included Safety Gear Port Side
- (7) Vertical Rod Holders
- Electric Reel Plugs
- Systems

- Cockpit Island w/ Drawer Refrigerator
- · Under Seat Storage Area Stbd Side for

- · Anchor & Windlass w/ Fresh Water Washdown Hose
- Helm Controls

- 44 lb. Delta S.S. Anchor
- Twin Bow Electronically Actuated Tables
- Battery Chargers Water Heater (11 gal)
- Windshield Wiper & Wash
- Retractable Fresh & Raw Water Hose
- Air Conditioning / Heat Unit for Cabin (16 000 BTIJ Dedicated)
- · Air Conditioning / Heat Unit for Helm Area (16,000 BTU Dedicated)
- Microwave Oven
- Two-Burner Flectric Stoveton Black Water Holding Tank w/
- Overboard Discharge Grey Water Holding Tank w/ Overboard Discharge
- Apple TV Equipped
- Sliding Helm Glass Side Windows Dual Aft Baitwells w/ Separate Lids
- Heated Helm Seats & Seat Backs
- Proportional 24V Bow Thruster Seakeeper 6 Gvro Stabilizer System
- (2) 50 Amp Glendinning 35' Shore

- Carbon Fiber Epoxy-Infused Full Core
- Grid System

- Management System

Tonside Electronics

- CZONE Digital Switching Fusion Head Unit w/
- Forward Bow Stereo Control Remote
- JL Audio Amplifiers (3)
- Garmin 24" MFD in Helm Garmin 12" MFD in Overhead Helm

- Cabin / Salon Mounted Garmin MFD
- Carbon Fiber Epoxy-Infused Stringer
- Infused Fiberglass Deck
- · Recessed S.S. Coaming Hand Rail
- Zipwake Trim Control System
- Self Bailing Deck

- Bluetooth Capability
- JL Audio Speakers (12) • JL Audio 10" Subwoofers (4)
- Garmin 8617 MFD Behind Port

- Cabin
- Double Stepped Efficiency Hull • (2) 32" LED TVs Drawer Refrigerator

- Seachest Raw Water
- Enclosed Head Room w/ Door & Skylight

Galley Sink

 Overhead Salon Skylight w/ Automatic Shade

• Enclosed Shower Room w/

Door & Skylight

Built-in Wine Cooler Refrigerator

Drawer Freezer w/ Internal Ice Maker

- Queen Stateroom Forward Stateroom Window w/ Electric Shade
- Enclosed Double Berth Aft Rod Storage Under Queen Bed Electronically Actuated Pedestal
- Dining Table • Dining Table Couch Converts to Single Bed

Hanging Closet

Midnight Edition . Black Powder Coat Hardtop Frame, Black Bow Rails, Black Rocket Launcher Black Faceplate, Black Rub Rail, Gunmeta Speakers & Antennas

Optional Custom Painted Accent Stripe(s)

Garmin Screens Garmin Display 8624 (port side)

Custom Metallic Color Option
 Full Hull Color Black

Full Hull Color Midnight Blue

Optional Custom Painted Engines

Full Hull Color Crystal Blue

Full Hull Color Shark Gray

- Garmin Transducers Garmin B175L / B175H Transducers / GSD 25 Sounder Garmin B75M / B75H Transducers /
- GSD 25 Sounder GMR 424 XHD2 Marine Radar

GMR Fantom 54 Marine Radar

- Garmin VHE 315 Radio
- Garmin VHF 800 AIS Radio w/ VHF 315

OPTIONAL EQUIPMENT

- FLIR M232 Pan & Tilt
- - FLIR M332 Pan & Tilt • FLIR M364C Pan & Tilt w/ Color Camera, High Resolution & Stabilized Gyro

FLIR M364S Pan & Tilt w/ Higher Resolution

- & Stabilized Gyro XM Steren / Weather
- Cushion Colors
 Grigio Cushion Package (standard)
- Heritage Cushion Package (standard) · Cayenne Cushion Package (standard . Miscela Cushion Package (standard) Nuvolosa Cushion Package (standard)

- Canvas / Upholsterv Forward Deck Shade Canvas
- Inclement Weather Aft Enclosure

Manual Ice Machine Selection Valve

- Cockpit Island w/ Pull-Out Trash Unit
 Eskimo 540 Fish Ice Machine

- Leaning Post Bench Seat Insulated Freezer Box
- Starboard Fish Box Double Freezer Plate

- Upper Helm Flybridge Custom Color Accent Lightning Bolt

- (2) LED Lumishore Underwater
- Lights (SMX 153); (2) on Transom (2) LED Lumishore Underwater
- Lights (SMX 53); (2) on Transom (4) LED Lumishore Underwater Lights (SMX 153); (2) on Transom;
- (2) on Fwd Step (4) LED Lumishore Underwate Lights (SMX 53); (2) on Transom (2) on Fwd Step (6) LED Lumishore Underwater
- Lights (SMX 153); (2) on Transom; (2) on Each Step (6) LED Lumishore Underwater
- Lights (SMX 53); (2) on Transom (2) on Each Step Lights (SMX 153): (4) on Transom
- (8) LED Lumishore Underwater Lights (SMX 53); (4) on Transom; (2) on Each Sten

- Cameras Cabin Mount
- Thru-Hull
 (2) Baitwell Cameras

Antenna for Local Digital Channels

Internet Options
• TracPhone KVH V3-HTS

Custom Painted FLIR
 Custom Painted KVH Data

Custom Painted Radar

Painted Hardton Arch for

Multiple Electronics

Hardtop Rocket Launchers

Misc. Hardtop Options

• Electronically Actuated Antenna Mounts

Emergency 6pax Life Raft Mounted on Hardtop

Hardtop Mounted Spotlight
 Outriggers (Taco GS 500XL Cranking

Retractable Glass Sunroof in Hardton

Carbon Fiber Edson Steering Wheel

w/ 20ft Carbon Fiber Poles)

Hot Water Shower on Deck

. S.S. Tow Hook, Double Bridle

Gussi Steering Wheel

Sure Shade Aft

- - Compressed Air Toy Inflator & Train Horn
 230V / 50Hz Incl. Shore Power &

Onboard Equipment

- Lumitec Light Bar (1, 2, or 3)
 Phone to Garmin via HDMI (stream your
- only available w/ 8600 Garmin series)

 Security System GOST Nav-Tracker 1.0

 - Arid Dry Bilge SystemCity Water HookupEngine Flush Kit (Quad Motors)
 - Engine Flush Kit (Quint Motors
 - Misc. Deck Options Additional Pair of Standard Flush Mount Rod Holders

phone to display on your Garmin Screen

- Boarding Ladder Receivers Both Sides Lewmar Rode Counter at Helm
- Real Teak Upgrade
 Full Deck Real Teak

Release Marine Battle Saddle Stern Anchor w/ Dedicated Storage Under Bilge Lid

- Misc. Cabin Options
 Cabin Mounted Mini Safe
 Central Vacuum Cleaner
- · Dehumidifier For While On Lift

- . Knife & Plier Holders Cut into Leaning Post









For inquiries, contact

Alan Lang
Director of Sales & Marketing
(c) 843.200.3060

LXF ConciergeCaptain Josh Slayton
(c) 843.327.9827

2531 Hwy 78 West, Summerville, SC 29483 scoutboats.com

Disclaimer: Model specifications and available features are subject to change.